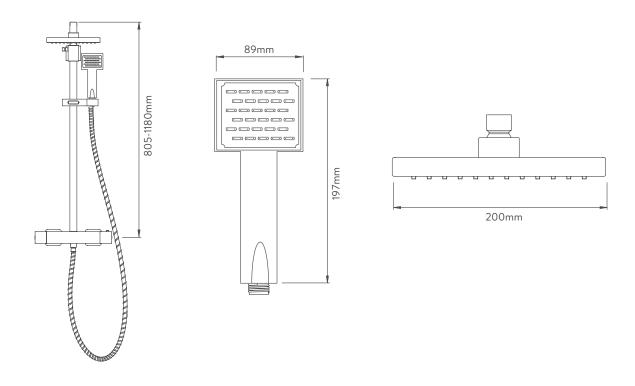
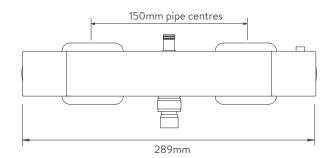
AQUALISA SAFE TOUCH SQUARE SHOWER COLUMN

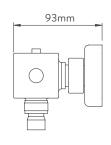


HP CHROME

DIMENSIONAL DRAWINGS







AQUALISA SAFE TOUCH SQUARE SHOWER COLUMN



Н	Ρ				
С	Н	R	0	Μ	E

TECHNICAL SPECIFICATIONS

Minimum pressure requirements	1 bar		
Maximum pressure requirements	5 bar		
Flow rates @ 3 bar	Adjustable head: 13.2 I/min Fixed head: 9.39 I/min		
Inlet fitting connections	3/4" Threaded		
Rear inlet supply positions	150mm centres		
Outlet connections	1/2" Thread		
Valve inlet centres	150mm centres		
Supply temperature	Max 65°C		
Water system	High Pressure		
	Separate temperature control with override button for extra safety		
	Brass "Safe Touch" body		
	Flow control with integral diverter to switch between shower heads		
	Includes Easy fit wall brackets		
Features	Soft rub nozzles for easy cleaning		
	1 + 1 spray patterns		
	Adjustable telescopic shower column 805mm - 1180mm		
	200mm fixed drencher head, 89mm adjustable head		
	1.5m chrome plated stainless steel hose (11mm bore)		
Colour	Chrome		
Guarantee period	5 years		