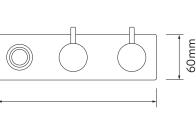
# AQUALISA HIQU™ SMART SHOWER DUAL OUTLET

### WITH BATH FILL AND HANDSHOWER - GRAVITY PUMPED

35mm

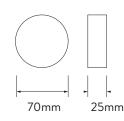
#### DIMENSIONAL DRAWINGS

#### CONTROLLER



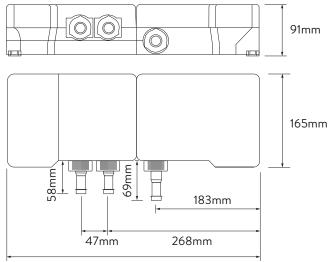
210mm

#### BATH OVERFLOW FILLER

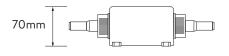


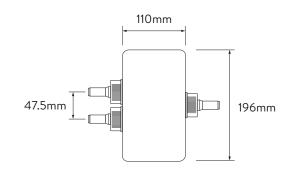


PROCESSOR



DIVERTER





445mm

## AQUALISA HIQU<sup>TM</sup> SMART SHOWER DUAL OUTLET WITH BATH FILL AND HANDSHOWER

## - GRAVITY PUMPED

### TECHNICAL SPECIFICATIONS

MINIMUM PRESSURE REQUIREMENTS	Processor must be sited no higher than the base level of the cistern
MAXIMUM PRESSURE REQUIREMENTS	7 bar
QUARTZ SMART VALVE INLET FITTING CONNECTIONS	15mm push fit fittings
QUARTZ SMART VALVE OUTLET FITTING CONNECTION	15mm push fit fittings
PERMISSIBLE QUARTZ SMART VALVE SITTING LOCATION	Loft, airing cupboard, under bath
INLET SUPPLY TEMPERATURE SETTINGS	Minimum cold inlet temperature 1°C, maximum cold inlet temperature 15°C, maximum hot inlet temperature 65°C
BLENDED OUTLET TEMPERATURE SETTINGS	Factory set max blended temperature 45°C, minimum 35°C, maximum 55°C
ELECTRICAL REQUIREMENTS - QUARTZ SMART VALVE TO MAINS	Switched fused spur 3amp, processor main cable length 2m, required voltage 230 – 240V
ELECTRICAL REQUIREMENTS - CONTROLLER TO QUARTZ SMART VALVE	Low voltage data cable length 10m
ELECTRICAL REQUIREMENTS - DIVERTER TO QUARTZ SMART VALVE	Low voltage data cable length 2m
DATA CABLE REQUIREMENTS	Data cable voltage 5V
WATER SYSTEM	Gravity
FEATURES	'Full fill', 'half fill' and 'shallow fill' options
	Bath fillers instead of taps
	Optional remote control
	Digital diverter technology allows instant switching between bath fill and hand shower
	Choice of stylish, slim hand showers available
	Ideal for over bath installations
APPROVALS	CE Marking
	BEAB
GUARANTEE PERIOD	Shower Unit - 5 years
	Shower Head and Kit - 2 years
	Bath unit - 5 years
	Accessories - 2 years